

## SAFETYWALLET

EMPLOYEE INDUSTRY CERTIFICATION SAFETY WALLET

(424) - 342 - SAFE (424) - 342 - 7233

HTTP://SAFETYWALLET.ORG

# WHAT IS SAFETYWALLET AND HOW DOES AN EMPLOYER USE THE SYSTEM?

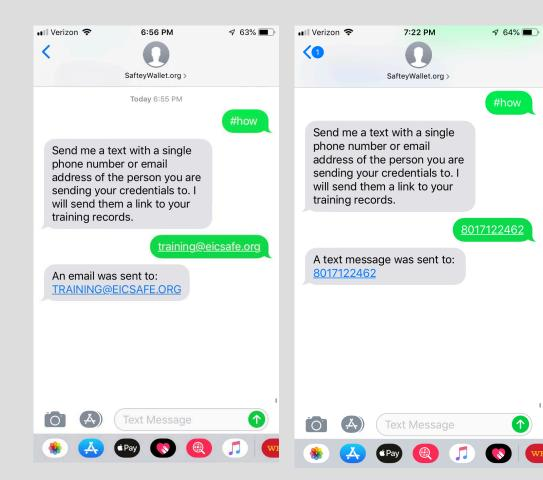
Have you ever been handed a certification torn in half or covered in mud?
Do you want easy access to an employee's certifications without the hassle of getting them from an employee/new hire.

- Safety Wallet is an online employee industry certification database.
- We make it easy to store certifications, trainings, and information for an employee's personal use and for employer's easy access to information.



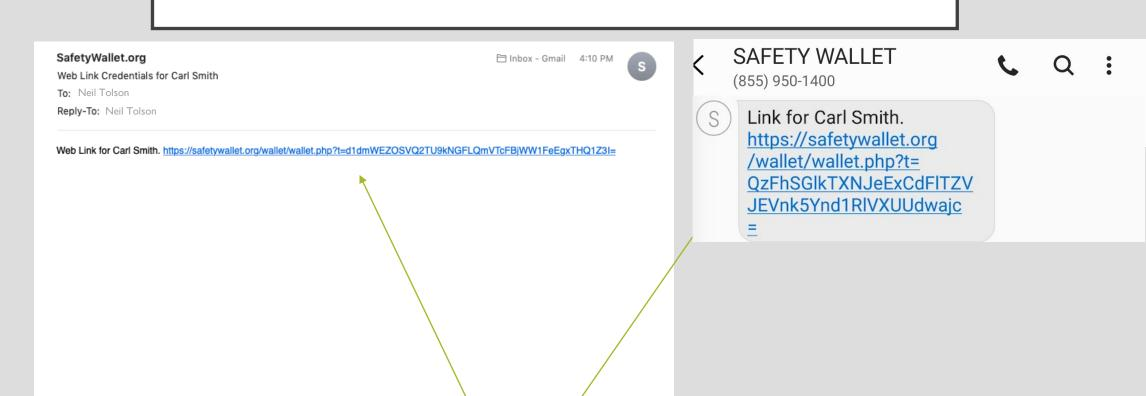
#### HOW TO VIEW AN EMPLOYEE PROFILE

- If your employee has access to our system, they can share their profile with you. If your employee does not have access, please have them call (424)-342-7233 or you can upload them as a new hire.
- If the employee is in our system, they can either text your email or phone number to (424)-342-7233.
- You will then receive an email/text of their employee contact profile.
- Currently all apprentices in the Western Line Constructors Chapter area have access to our system.





## **VIEWING AN EMPLOYEE PROFILE**



Click on link to view their profile

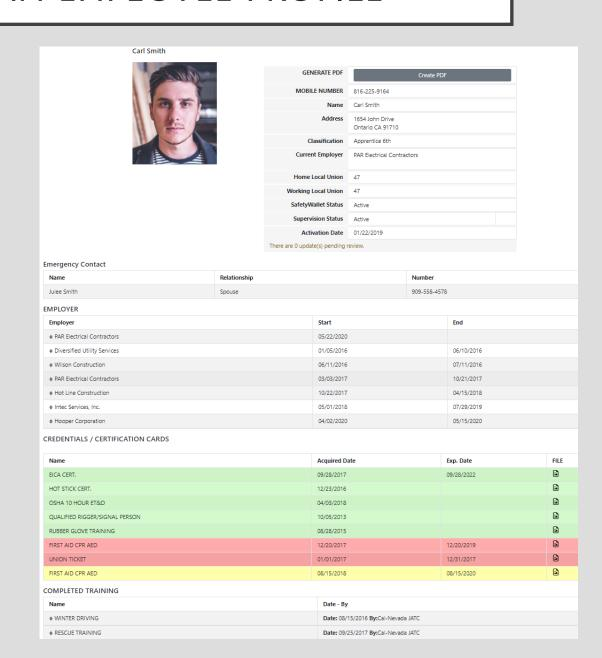


### VIEWING AN EMPLOYEE PROFILE

This is a profile example.

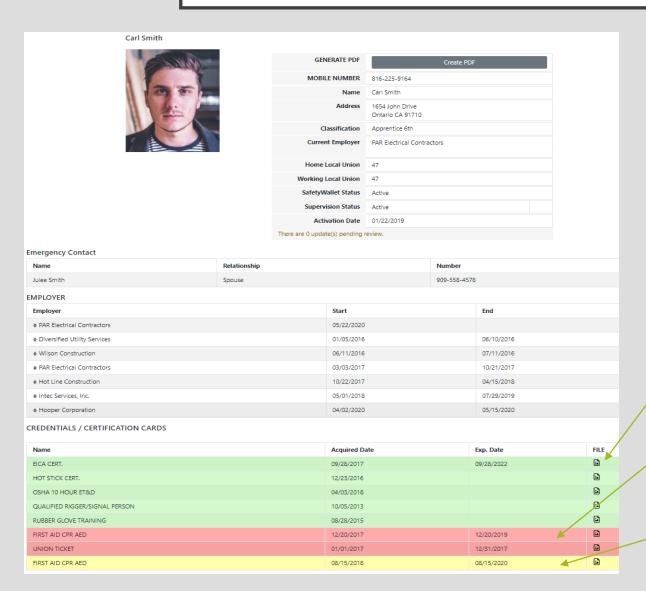
What Employee information are we storing?

- Main mobile number/email
- Address
- Classification
- Current employer
- Home/working local union
- Emergency contact
- Credentials
- Training





#### VIEWING AN EMPLOYEE PROFILE



Employees can attach pictures of credentials so you can view them.

When something is expired it will be highlighted in red.

When something is about to expire it will be highlighted in yellow



#### TYPES OF CERTIFICATIONS

- You can save almost any kind of Certification into Safety Wallet that you want to keep digitally. Including:
  - OSHA 10
  - Union Tickets
  - CDL
  - Medical Examiner's Certificate
  - Covid Vaccination Record
  - Health Insurance Card
- Social Security Cards and Birth Certificates are not accepted.
- When an employee uploads a Certification this is always approved by a Safety Wallet representative before it is added to the employee's profile.
- Text messages sent when card is about to expire.





#### SAFETY WALLET TRAININGS

- The Safety Wallet platform now hosts Anti-Harassment training available to all users.
- California law requires all employers of five or more employees to provide training to their supervisory and nonsupervisory employees on sexual harassment and abusive conduct prevention.
- Available trainings:
  - One-hour Nonsupervisor
  - Two-hour Supervisor
- These trainings provided by Safety Wallet are compliant with California and The Federal Department of Labor standards.





#### **EMPLOYER ACCESS**

We will provide you with access to your employees. Please go to safetywallet.org

https://safetywallet.org/wallet/

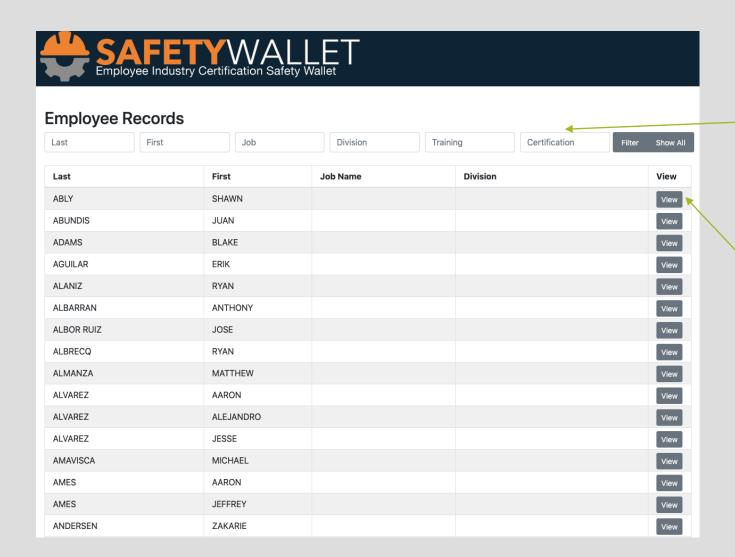
SAFETYWALLET **Employee Industry Certification Safety Wallet** To view safety records please text (424) 342-SAFE (424-342-7233) Text either a phone number or email to the number listed above and your safety training will be sent to the phone number or email you requested. A safety account is required. Click on Employer Login and enter The following commands can also be texted: your provided user id and password #INTRO • #EDIT • #HOW #QRBADGE #EMPLOYER #EXP #OFFICE #STATUS • #HELP **Employer Login Employee Instructions Employer Instructions** 



☆ S

#### **EMPLOYEE LIST**

In the Employer area you will have the ability to view any employee that has your company listed as a current employer



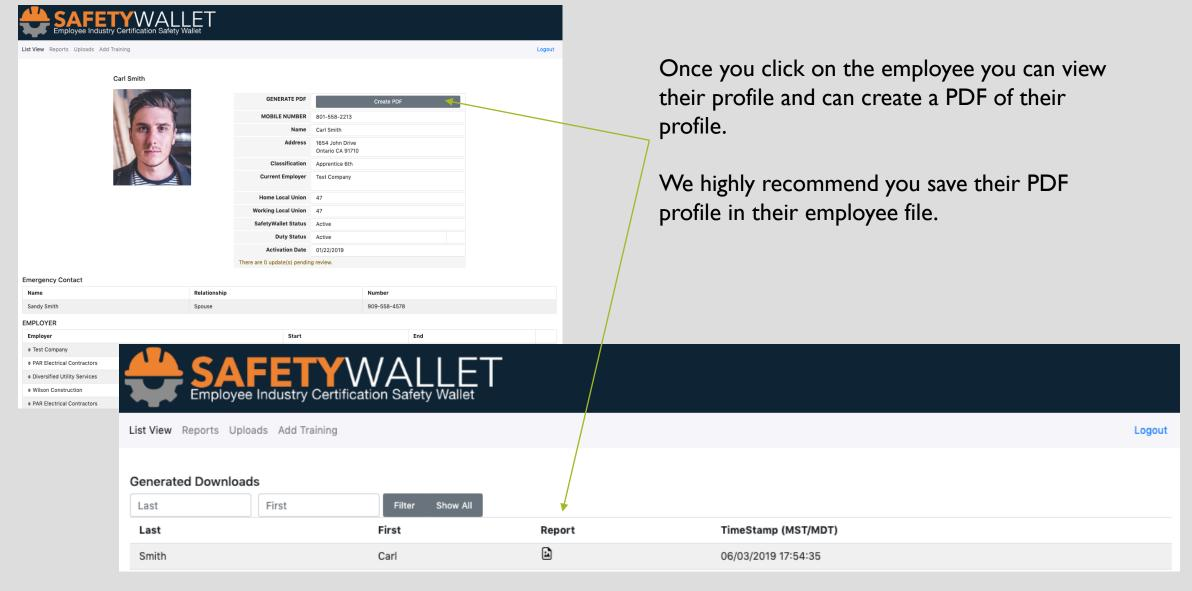
You have the ability to search employees by certification or training that they have in their profile.

Example search all employees that have a — OSHA 20

You can click the view button to see their profile



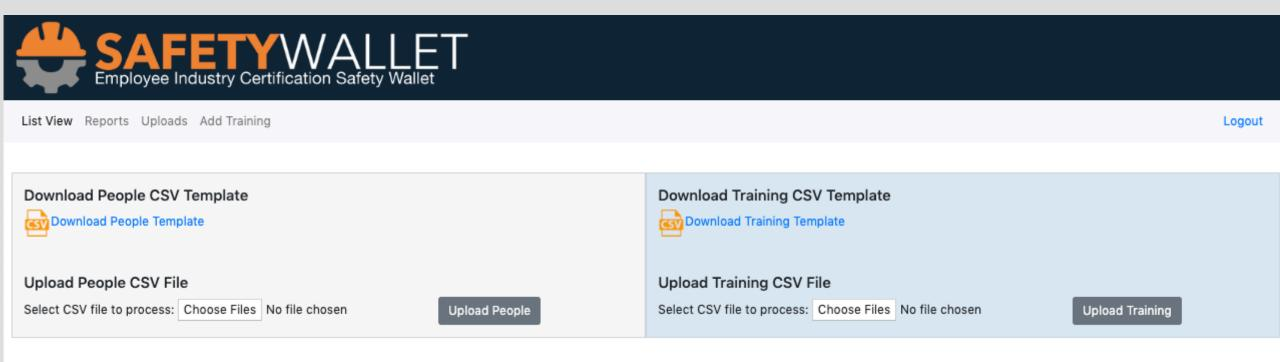
#### **EMPLOYEE REPORTS**





#### EMPLOYER UPLOADS

As an employer you have the ability to upload new employees and training using a .csv template.



Credentials (anything with a physical card) we would like the employee to upload.



## QUICK TRAINING ADD

• You can do a quick add to record a training class by selecting Add Training. This will provide you a class list and a list of your employees. You can select a check box of each employee to quickly add training instead of uploading.



List View Reports Uploads Add Training

Logout

#### Add Selected Training

Title	Description
POLE TOP RESCUE TRAINING	

#### To Which Employees

Select	Last	First	Job Name	Division
	Smith	Carl		

#### **Date Training Received**

Date of Training:

mm/dd/yyyy

Reset Record Training



## **SECURITY FEATURES**

- The database is hosted on Amazon Web Services (AWS). This is an extremely secure cloud server that hosts many high profile companies.
- When an employee uploads a Certification this is always approved by a Safety Wallet representative before it is added to the employees profile.
- The system verifies that the link request was sent from the employees cell phone number before providing any safety links of their information.
- Safety Wallet has been approved for use by all NECA D10 Chapters.



### WHAT IS TO COME..

- The employer will have the ability in the future to push notification to employees based on location or job name.
- We hope to incorporate notifications from fund offices directly to employees.
- We also would like to post notifications to members accounts through the system.



With any other questions please visit our website <a href="http://safetywallet.org">http://safetywallet.org</a>, call (424)-342-SAFE, or email <a href="help@safetywallet.org">help@safetywallet.org</a>



# SAFETYWALLET

**Employee Industry Certification Safety Wallet** 

To view safety records please text

(424) 342-SAFE

(424-342-7233)

Text either a phone number or email to the number listed above and your safety training will be sent to the phone number or email you requested.

#### The following commands can also be texted:

- #INTRO
- #EDIT
- #HOW
- #QRBADGE
- #QKBADGE
- #EVD
- #OFFIC
- #STATUS
- #HELP